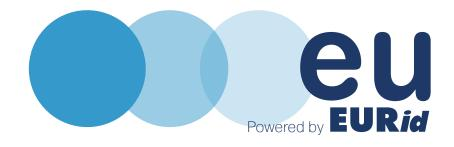
Q2 2018 PROGRESS REPORT

# EURid Quarterly Update





# AT A GLANCE



# Q2 - AT A GLANCE

Q2 of 2018 marked a focus on cybersecurity and securing the .eu domain name space. With our abusive domain name suspension efforts, spring .eu Illustrated on cybersecurity, and MOU signing with the IACC, our online community is becoming more secure by the day.

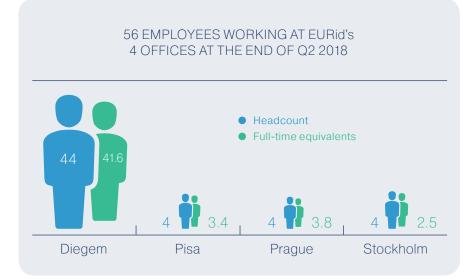
Overall number of registrations dropped between Q1 and Q2 of 2018, of which some can be associated with our abusive domain name suspension efforts and the uncertainty surrounding Brexit and the .eu TLD.

The quarter posted a renewal rate of 82.2%.

Our top growth country for the quarter was Romania, with 28.2% growth.

We look forward to continuing our pursuit towards creating the most trustworthy and secure online space in Q3!

## HEADCOUNT PER OFFICE



## **KEY FIGURES**



171 843 NEW .eu REGISTRATIONS IN Q2 2018



TOP GROWTH COUNTRY ROMANIA





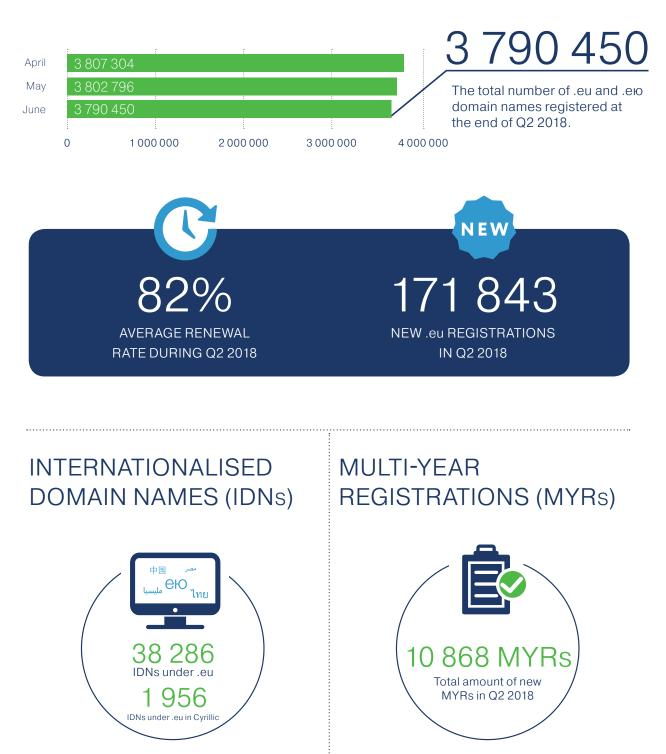
# DEVELOPMENTS



#### EURid's Progress Report Q2 2018

# THE .eu AND .eю TLDs

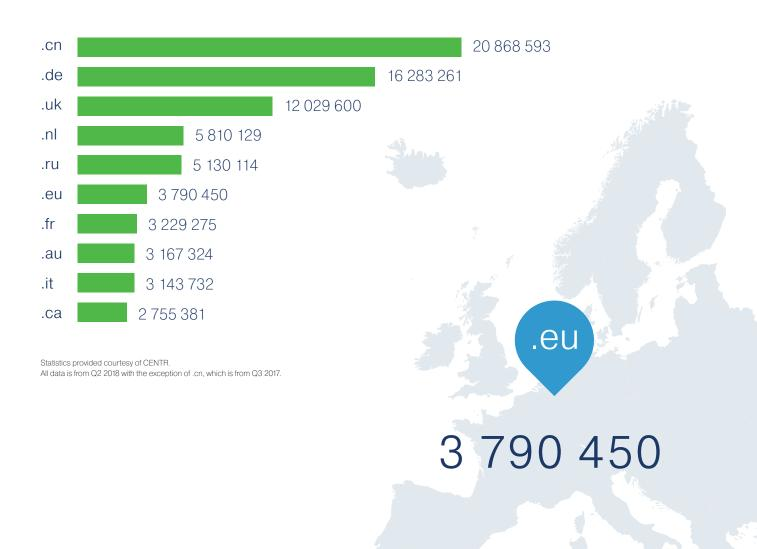
## TOTAL NUMBER OF .eu AND .eю REGISTRATIONS AT MONTH'S END



Based on the 40 day guarantine window for deleted domain names, the renewal rate is subject to change up until 40 days after the close of the guarter.

# **CCTLD REGISTRATIONS**

# TOP 10 CENTR ccTLDs BASED ON REGISTRATIONS AS OF Q2 2018




# THE REGISTRANTS

#### TOTAL NUMBER OF .eu & .eю DOMAIN NAMES BY COUNTRY OF REGISTRANT

Country	Names
Aland Island	200
Austria 💿	167 409
Belgium 09	138 738
Bulgaria	42 002
Croatia	10 048
Cyprus	23 466
Czech Republic 🛛 🔞	155 612
Denmark	33 795
Estonia	25 291
Finland	17 628
France 03	347 205
French Guiana	56
Germany 🕕	994 044
Gibraltar	1 154
Greece	43 850
Guadeloupe	229
Hungary	45 113
Iceland	607
Ireland	33 006
Italy 05	262 762

Country	Names
Latvia	10 101
Liechtenstein	435
Lithuania	27 162
Luxembourg	16 497
Malta	11 026
Martinique	143
Mayotte	2
Netherlands 02	504 052
Norway	15 077
Poland 06	260 356
Portugal	22 576
Reunion	301
Romania	33 959
Saint Martin	1
Slovakia	45 572
Slovenia	14 246
Spain 10	115 139
Sweden	65 410
United Kingdom 04	304 133



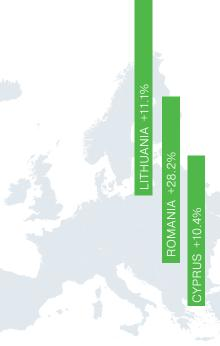
Top 10 countries with the most registrations

The table above is based on country codes. Some EU Member State territories (such as Gibraltar, the Åland Islands and Guadeloupe) have their own country codes, which is why they are included in the list.

## GROWTH BY COUNTRY, QUARTER OVER QUARTER AND YEAR OVER YEAR

Country	Q2 2018 vs Q2 2017	Q2 2018 vs Q1 2018
Aland Island	-30.3%	-9.1%
Austria	12.7%	-8.4%
Belgium	2.0%	0.6%
Bulgaria	31.6%	0.1%
Croatia	16.7%	3.6%
Cyprus 03	19.9%	10.4%
Czech Republic	0.6%	-0.2%
Denmark	-1.7%	0.4%
Estonia	12.2%	7.1%
Finland	3.7%	0.8%
France	2.1%	-0.6%
French Guiana	5.7%	5.7%
Germany	-3.4%	-1.5%
Gibraltar	-11.0%	-4.8%
Greece	-0.8%	-0.9%
Guadeloupe	-1.3%	2.7%
Hungary	1.2%	0.2%
Iceland	38.9%	0.5%
Ireland	42.3%	3.9%
Italy	1.0%	0.1%


Country	Q2 2018 vs Q2 2017	Q2 2018 vs Q1 2018
Latvia	7.1%	-0.6%
Liechtenstein	30.2%	2.4%
Lithuania 💿	15.7%	11.1%
Luxembourg	-3.2%	0.2%
Malta	-41.2%	0.1%
Martinique	-9.5%	-2.1%
Mayotte	0.0%	0.0%
Netherlands	5.1%	-0.6%
Norway	4.6%	4.7%
Poland	-1.3%	-0.3%
Portugal	31.4%	5.3%
Reunion	-7.4%	-3.8%
Romania 0	31.6%	28.2%
Saint Martin	N/A	0.0%
Slovakia	1.2%	0.2%
Slovenia	2.6%	0.9%
Spain	11.1%	2.5%
Sweden	-1.7%	-0.6%
United Kingdom	-4.5%	-5.9%
united kingdom	-4.5%	-5.9%



Top growth countries Q2 2018 vs. Q1 2018

# THE REGISTRARS

### TOP 10 COUNTRIES BASED ON THE NUMBER OF EURID ACCREDITED REGISTRARS



## **KEY FIGURES**





REGISTRATIONS BY TOP 100 REGISTRARS IN Q2 2018

## MARKET SHARE OF TOP 10, TOP 100 AND TOP 500 REGISTRARS

The top 100 EURid accredited registrars manage about 87% of all registrations, which means that many registrars are small businesses. Compared to the previous year, the market share of the top 10, 100 and 500 registrars has slightly increased.





711 EURId ACCREDITED

REGISTRARS AT THE END OF Q2 2018

# Powered by **EURid**

info@eurid.eu / +32 (0)2 401 27 50 / www.eurid.eu



